

Lecture 06. Logistic regression

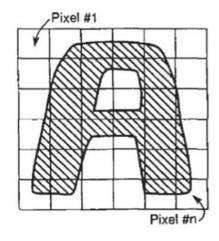
Xin Chen

Outline

- Generative classification and discriminative classification
- The logistic regression model
- Understanding the objective model
- Gradient descent for parameter learning
- Multiclass logistic regression

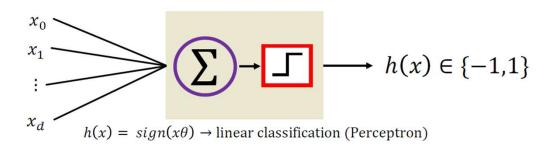
Classification

Represent the data



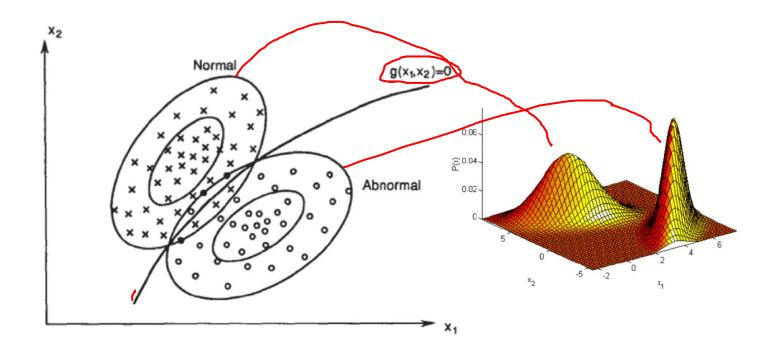
$$\mathbf{X} = \begin{bmatrix} x_1 \\ x_2 \\ \dots \\ x_n \end{bmatrix}$$

- A label is provided for each data point, $y \in \{-1, +1\}$
- Classifier:



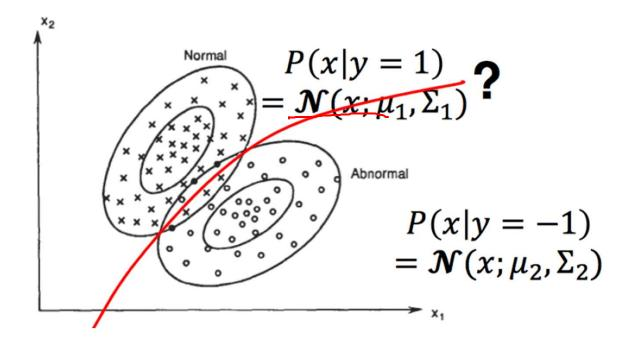
Decision making: dividing the feature space

• Distribution of sample from normal (positive class) and abnormal (negative class) issues.

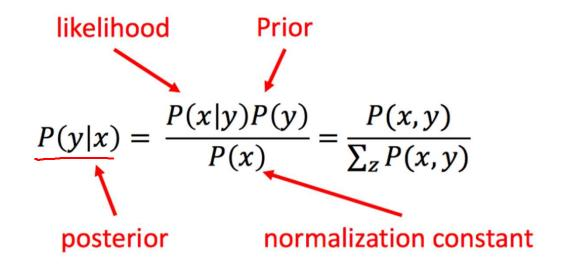


How to determine the decision boundary?

• Given class conditional distribution: P(x|y=1), P(x|y=-1) and class prior: P(y=-1), P(y=1)



Bayes Decision Rule



- Prior: P(y)
- Class conditional distribution: $P(x|y) = \mathcal{N}(x|u_y, \sum y)$
- Posterior: $P(y|x) = \frac{\mathcal{N}(x|u_y, \sum y)}{\sum p(y)\mathcal{N}(x|u_y, \sum y)}$

Bayes Decision Rule

- Learning: (1) Prior: P(y)(2)Condition distribution: P(x|y)
- The poster probability of a test point $q_i(x) \coloneqq P(y = i | x) = \frac{P(x|y)P(y)}{P(x)}$
- Bayes decision rule:
 - If $q_i(x) > q_j(x)$, then y = i, otherwise y = j
- Alternatively
 - If ratio $l(x) = \frac{P(x|y=i)}{P(x|y=j)} > \frac{P(y=j)}{P(y=i)}$, then y = i, otherwise y = j
 - Or look at the log-likelihood ratio $h(x) = -\ln(x) \frac{q_i(x)}{q_j(x)}$

What do people do in practice

Generative model

- Model prior and likelihood explicitly
- "Generative" means able to generate synthetic data points
- Examples: Naive Bayes, Hidden Markov models

Discriminative models

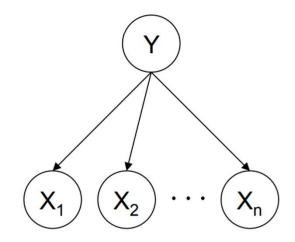
- Directly estimate the posterior probabilities
- No need to model underlying prior distributions
- Examples: Logistic regression, SVM, Neural network

Generative Model: Naive Bayes

- Use Bayes decision rule for classification
- Assume p(x|y=1) is fully factorized: dimensions are independent.
- Or the variables corresponding to each dimension of the data are independent given the label

$$P(y|x) = \frac{P(x|y)P(y)}{P(x)}$$

$$P(x|y = 1) = \prod_{i=1}^{d} p(x_i|y = 1)$$



$$P(y|x) = \frac{P(x|y)P(y)}{P(x)}$$
Join probability model
$$P(x, y_{label=1}) = P(x_1, ..., x_d, y_{label=1}) = P(x_1|x_2, ..., x_d, y_{label=1})P(x_2, ..., x_d, y_{label=1})$$

$$= P(x_1|x_2, ..., x_d, y_{label=1})P(x_2|x_3 ..., x_d, y_{label=1})P(x_3, ..., x_d, y_{label=1})$$

$$= \cdots$$

$$= P(x_1|x_2, ..., x_d, y_{label=1})P(x_2|x_3 ..., x_d, y_{label=1}) ... P(x_{d-1}|x_d, y_{label=1})P(x_d|y_{label=1})P(y_{label=1})$$

Naive Bayes assumption:

$$P(x, y_{label}) = P(x_1|y_{label=1})P(x_2|y_{label}) ... P(x_n|y_{label=1})P(y_{label}) = P(y_{label=1})P(y_{label=1})P(y_{label=1})P(x_1|y_{label=1})P(x_1|y_{label=1})P(x_1|y_{label=1})$$

Discriminative models

- Directly estimate decision boundary: the posterior distribution p(y|x) or h(x) =
 - $-\ln(x)\frac{q_i(x)}{q_j(x)}$
 - Logistic regression, Neural networks
 - Do not estimate p(x|y) and p(y)
- Why discriminative classifier?
 - Avoid difficult density estimation problem
 - Empirically achieve better classification results

Outline

- Generative classification and discriminative classification
- The logistic regression model
- Understanding the objective model
- Gradient descent for parameter learning
- Multiclass logistic regression

Gaussian Naive Bayes

$$P(y = 1 | \mathbf{x}) = \frac{P(x|y=1)P(y=1)}{P(x)} = \frac{P(y=1)P(x|y=1)}{P(y=1)P(x|y=1) + P(y=-1)P(x|y=-1)}$$

$$= \frac{1}{1 + \frac{P(y=-1)P(x|y=-1)}{P(y=1)P(x|y=1)}} = S$$

$$P(x|y) = \prod_{i=1}^{d} p(x_i|y) = \prod_{i=1}^{d} \frac{1}{\sqrt{2\pi}\sigma_i} \exp(-\frac{1}{2\sigma_i^2}(x_i - u_i)^2)$$

Prior: $P(y = 1) = \pi_1$

$$S = \frac{P(y=-1)P(x|y=-1)}{P(y=1)P(x|y=-1)} = \frac{(1-\pi_1)\left(\prod_{i=1}^{d} \frac{1}{\sqrt{2\pi}\sigma_i} \exp(-\frac{1}{2\sigma_i^2}(x_i - u_{0i})^2)\right)}{\pi_1 \prod_{i=1}^{d} \frac{1}{\sqrt{2\pi}\sigma_i} \exp(-\frac{1}{2\sigma_i^2}(x_i - u_{1i})^2)}$$

$$\ln(S) = \ln \frac{1-\pi_1}{\pi_1} + \sum_{i=1}^{d} \ln\left[\frac{1}{\sqrt{2\pi}\sigma_i} \exp\left(-\frac{1}{2\sigma_i^2}(x_i - u_{0i})^2\right)\right] - \sum_{i=1}^{d} \ln\left[\frac{1}{\sqrt{2\pi}\sigma_i} \exp\left(-\frac{1}{2\sigma_i^2}(x_i - u_{1i})^2\right)\right]$$

$$= \sum_{i=1}^{d} \left(\frac{u_{0i} - u_{1i}}{\sigma_i^2}x_i + \frac{u_{1i}^2 - u_{0i}^2}{2\sigma_i^2}\right) + \ln\frac{1-\pi_1}{\pi_1}$$

$$P(y = 1|x) = \frac{1}{1 + \exp[\ln(s)]}$$

$$P(y=1|x) = \frac{1}{1 + \exp\left[\sum_{i=1}^{d} \left(\frac{u_{0i}}{\sigma_{i}^{2}} u_{1i} x_{i} + \frac{u_{1i}^{2} - u_{0i}^{2}}{2\sigma_{i}^{2}}\right) + \ln\frac{1 - \pi_{1}}{\pi_{1}}\right]}$$

Let:
$$w_i = \frac{u_{0i} - u_{1i}}{\sigma_i^2}$$
, $w_0 = ln \frac{1 - \pi_1}{\pi_1} + \sum_{i=1}^n \frac{u_{1i}^2 - u_{0i}^2}{2\sigma_i^2}$

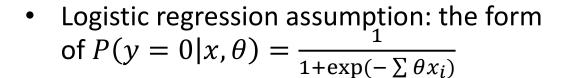
$$P(y = 1|x) = \frac{1}{1 + \exp(w_0 + \sum_{i=1}^{n} w_i x_i)}$$

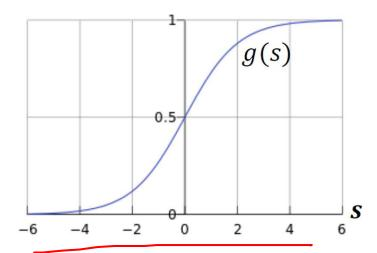
Logistic function for posterior probability

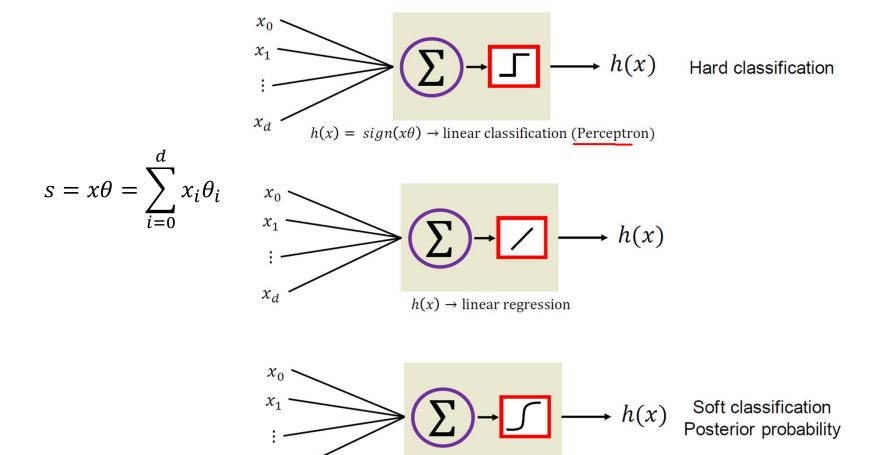
Let's use the following function:

$$g(s) = \frac{e^{s}}{1+e^{s}} = \frac{1}{1+e^{-s}} \text{ where } s = \boxed{x\theta}$$

- This is also called sigmoid function
- It's easier to use this function for optimization







 $h(x) = u(x\theta) \rightarrow \text{logistic regression}$

 x_d

An example

- An example of predicting heart attacks
- Inputs: cholesterol level, age, weight, foot size, etc.
 - -g(s) is the probability of heart attack within a certain time
 - $-s = x\theta$, is called risk score.

$$h_{\theta}(x) = p(y|x) = \begin{cases} g(s), & y = 0\\ 1 - g(s), & y = 1 \end{cases}$$

$$h_{\theta}(x) = p(y|x) = \begin{cases} \frac{1}{1 + \exp(-x\theta)}, y = 0\\ \frac{\exp(-x\theta)}{1 + \exp(-x\theta)}, y = 1 \end{cases}$$

We need to find parameters θ , let's set up log-likelihood for n data points:

$$l(\theta) = \log \prod_{i=1}^{n} p(y_i | x_i, \theta)$$

$$l(\theta) = \log \prod_{i=1}^{n} g(x_i)^{y_i} (1 - g(x_i))^{(y_i - 1)}$$

$$l(\theta) = \sum_{i=1}^{n} [\theta^{T} x_{i}^{T} (y_{i} - 1) - \log(1 + \exp(-x_{i}\theta))]$$

Outline

- Generative classification and discriminative classification
- The logistic regression model
- Understanding the objective model



- Gradient descent for parameter learning
- Multiclass logistic regression

Calculate gradient of $l(\theta)$

$$l(\theta) = \sum_{i=1}^{n} \left[\theta^{T} \underline{x_i}^{T} (\underline{y_i} - \underline{1}) - \log(1 + \exp(-x_i \theta))\right]$$

Maximum conditional likelihood on data by calculate its gradient

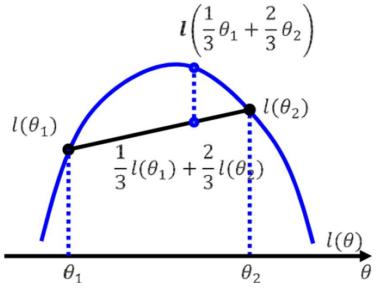
$$\frac{\partial l(\theta)}{\partial \theta} = \sum_{i} x_i^T (y_i - 1) + x_i^T \frac{\exp(-x_i \theta)}{1 + \exp(-x_i \theta)}$$

Logistic regression only models P(y|x), so we only maximize P(y|x), ignoring P(x)

The objective function

• Find θ such that the conditional likelihood of the labels is maximized.

 $\max l(\theta) = \log \prod_{i=1}^{n} p(y_i|x_i, \theta)$



- Good news: $l(\theta)$ is concave function of θ , and there is a single global optimum.
- Bad news: no closed form solution (resort to numerical method)

Outline

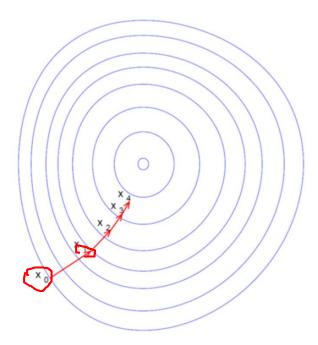
- Generative classification and discriminative classification
- The logistic regression model
- Understanding the objective model
- Gradient descent for parameter learning



Multiclass logistic regression

Gradient descent

- One way to solve an unconstrained optimization problem is gradient descent.
- Given an initial guess, we iteratively refine the guess by taking the direction of the negative gradient.
- Think about going down a hill by taking the steepest direction at each step.
- Update rule:
 - $x_{k+1} = x_k \gamma_k \nabla f(x_k)$
 - $-\gamma_k$ is called the step size or learning rate.



Gradient descent algorithm

- Initialize parameter θ_0
- Do

$$\theta^{t+1} \leftarrow \theta^t + \eta \sum_{i} x_i^T (y_i - 1) + x_i^T \frac{\exp(-x_i \theta)}{1 + \exp(-x_i \theta)}$$

• While the $||\theta^{t+1} - \theta^t|| > \epsilon$

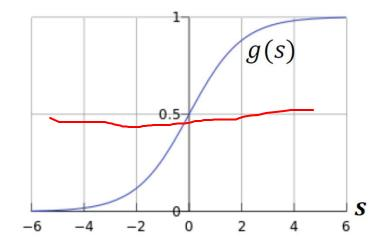
Outline

- Generative classification and discriminative classification
- The logistic regression model
- Understanding the objective model
- Gradient descent for parameter learning
- Multiclass logistic regression

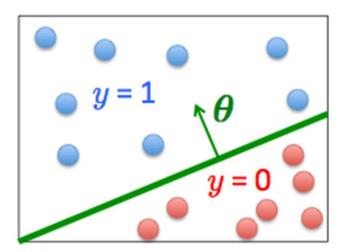


Logistic regression

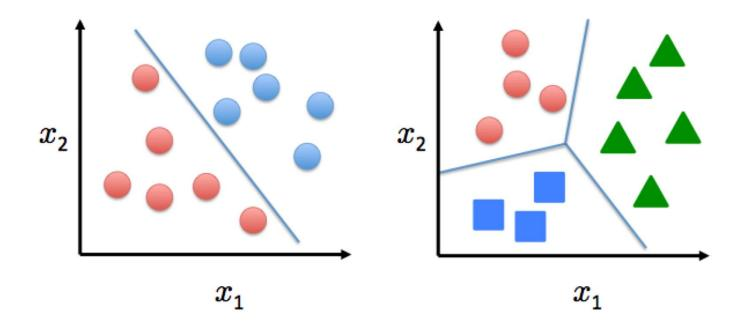
$$g(s) = \frac{e^s}{1+e^s} = \frac{1}{1+e^{-s}}$$
 where $s = x\theta$



- Assume a threshold
 - Predict y = 1 if g(s) > 0.5
 - Predict y = 0 if $g(s) \le 0.5$



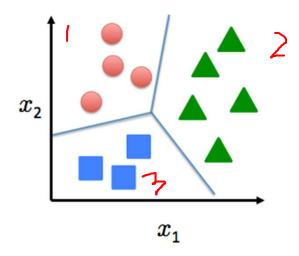
Multiclass Logistic regression



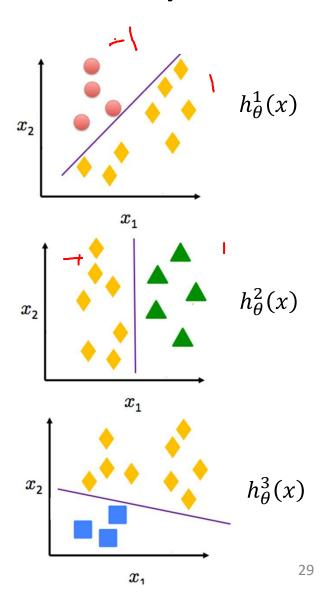
- Disease diagnosis: healthy / cold / flu / pneumonia
- Object classification: desk / chair / monitor / bookcase

One-vs-All (One-vs-Rest)

Multi-class classification:



$$h_{\theta}^{(i)}(x) = p(y = 1|x, \theta) \ (i = 1,2,3)$$



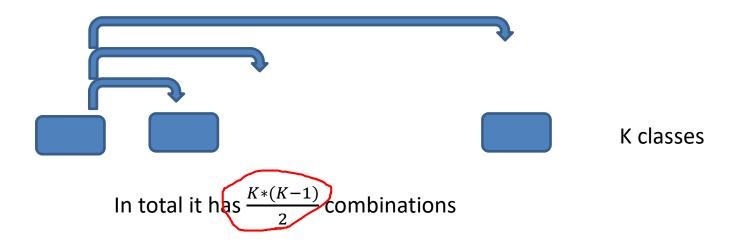
One-vs-All (One-vs-Rest)

Train a logistic regression $h_{\theta}^{(i)}(x)$ for each c<u>lass</u> i

To predict the label of a new input x, pick class i that maximizes:

$$\max_{i} h_{\theta}^{(i)}(x)$$

One-vs.-One



Train logistic regression $h_{\theta}^{(i)}(x)$, $K_{\theta}^{(K-1)}$ binary classifiers

To predict the label of a new input x, pick class i that maximizes: $\max_i h_{\theta}^{(i)}(x)$

Vote with a combined classifier

Generative and discriminative classifier

- Generative classifiers
 - Modeling the joint distribution P(x,y) = P(x,y)
 - Usually via P(x, y) = P(y)P(x|y)
 - Example: Gaussian naive Bayes
- Discriminative classifiers
 - Modeling P(y|x) or simply $f: x \to y$
 - Do not care about P(x)
 - Examples: logistic regression, support vector machine

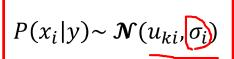
Gaussian Naive Bayes vs Logistic regression

 How can we compare Gaussian naive Bayes with a logistic regression?

$$-P(x,y) = P(y)P(x|y) \text{ vs. } P(y|x)$$

$$P(y = 1|x) = \frac{1}{1 + \exp(w_0 + \sum_{i=1}^{n} w_i x_i)}$$

where:
$$w_i = \frac{u_{0i} - u_{1i}}{\sigma_i^2}$$
, $w_0 = ln \frac{1 - \pi_1}{\pi_1} + \sum_{i=1}^n \frac{u_{1i}^2 - u_{0i}^2}{2\sigma_i^2}$



Class independent variance

Gaussian Naive Bayes vs Logistic regression

• P(y|x) of GNB is a subset of P(y|x) of LR, with the assumption that GNB has independent variance.

- Given infinite training data:
 - We claim: LR >= GNB

 For a general Gaussian Naive Bayes, none of them can encompass the other

Take-Home Messages

- Generative and Discriminative Classification
- The Logistic Regression Model
- Understanding the Objective Function
- Gradient Descent for Parameter Learning
- Multiclass Logistic Regression